



**PS1102HA** 

Surface Mount Phototransistor/2125 Type

#### Features

Package	2125 Type, Water clear epoxy	
Product features	<ul> <li>Outer Dimension 2.0 x 1.25 x 0.8mm (L x W x H)</li> <li>Small Size</li> <li>Photo Current : 2mA TYP. (V<sub>CE</sub>=5V,Ee=5mW/cm<sup>2</sup>)</li> <li>Wide Distribution</li> <li>No lead package</li> <li>Lead-free soldering compatible</li> </ul>	
Peak Sensitivity Wavelength	880nm	
Half Intensity Angle	$\theta$ x = 130 deg., $\theta$ y = 135 deg.	
Die materials	Si	
Rank grouping parameter	Sorted by photo current per rank taping	
Assembly method	Auto pick & place machine (Auto Mounter)	
Soldering methods	Reflow soldering, and manual soldering	
Taping and reel	4,000pcs per reel in a 8mm width tape. (Standard) Reel diameter: $\phi$ 180mm	
ESD	2kV (HBM)	

### **Recommended Applications**

Car Audio, Electric Household Appliances, OA/FA, PC/Peripheral Equipment, Other General Applications



(Ta=25°C)

(Ta=25°C)



# Absolute Maximum Ratings

Item	Symbol	Absolute Maximum Ratings	Unit
<b>Collector Dissipation</b>	Pc	75	mW
Collector-Emitter Voltage	V <sub>CEO</sub>	30	V
Emitter-Collector Voltage	V <sub>ECO</sub>	5	V
Collector Current	lc	20	mA
Operating Temperature	T <sub>opr</sub>	-30 ~ +85	
Storage Temperature	T <sub>stg</sub>	-40 ~ +90	

### **Electro-Optical Characteristics**

\_\_\_\_\_

Item		Symbol Charact		teristics Unit	
nem -	Conditions	5 ymbor	Characteristics		Onit
Photo Current	V <sub>CE</sub> =5V,	1-	Min.	0.4	mA
Filoto Cultent	Ee=5mW/cm <sup>2</sup> <sup>*1</sup>	TYP.	2	mA	
Response Time	V <sub>CE</sub> =10V, Ic=2mA, R <sub>L</sub> =100Ω	tr/tf	TYP.	8/9	µs
Dark Current	V <sub>CEO</sub> =10V	I <sub>CEO</sub>	Max.	0.1	μA
Peak Sensitivity Wavelength	V <sub>CE</sub> =5V	λр	TYP.	880	nm
Spatial Half Width	V <sub>CE</sub> =5V	⊿θ	TYP.	130( <i>ө</i> х)	deq.
				135( <i>ө</i> у)	

1 Color temperature is 2,856K. Employs a standard tungsten lamp.

**PS1102HA** 

Surface Mount Phototransistor/2125 Type

Pb-free

HEAT

Rank	lc (mA)		Condition	
K dilk	MIN.	MAX.	Condition	
A	0.4	0.8		
В	0.7	1.4		
С	1.2	2.4	V <sub>CE</sub> = 5V E e = 5mW/cm <sup>2</sup>	
D	2.1	4.2		
E	3.6	7.2		
*Please contact our sales staff concerning rank designation.				

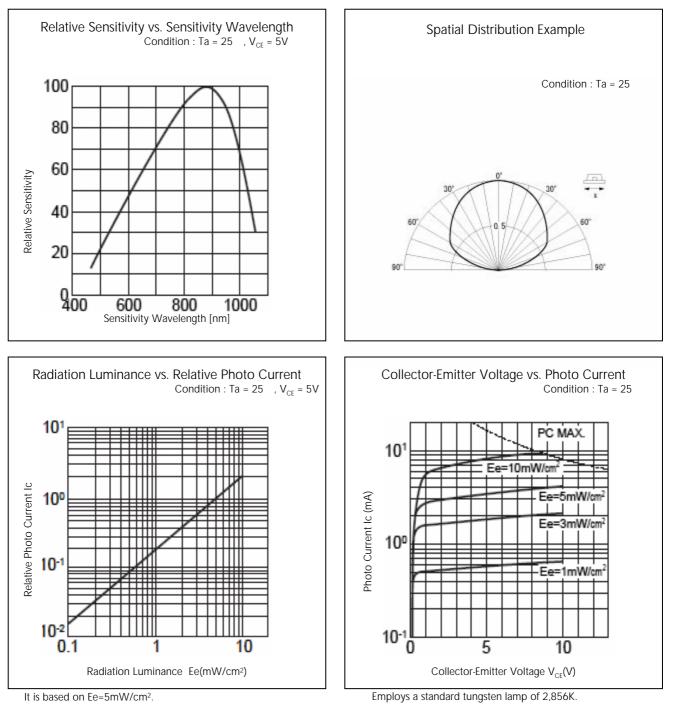
#### Photo Current Rank

(Ta=25℃)





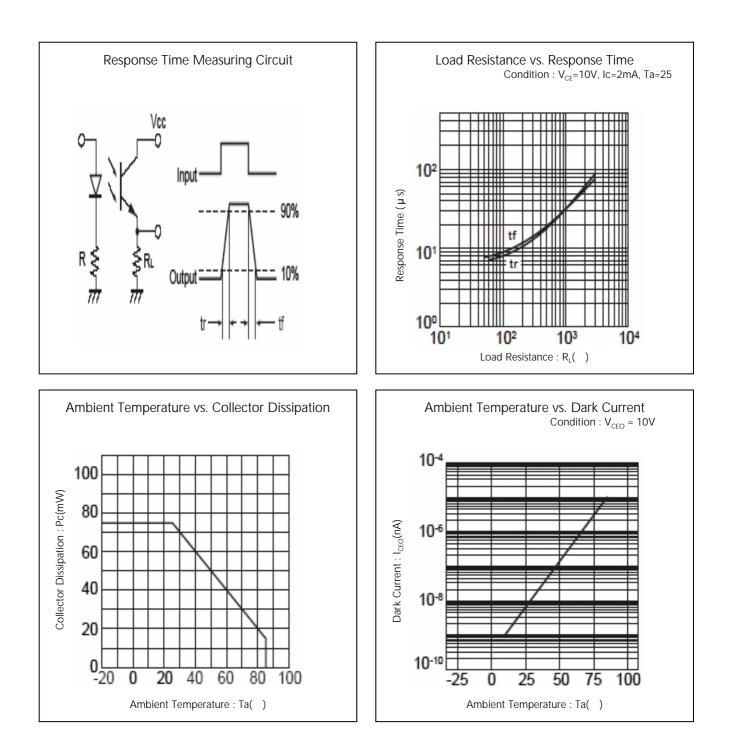
#### Technical Data







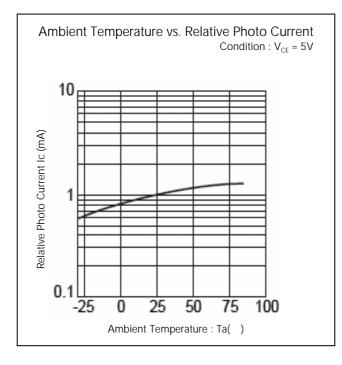
### Technical Data







#### Technical Data



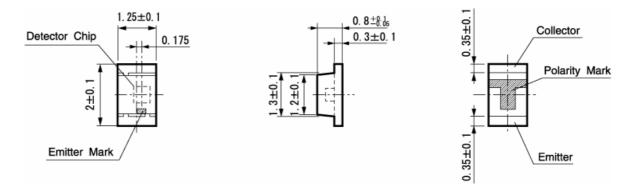


Pb-free HEAT PS1102HA Surface Mount Phototransistor/2125 Type

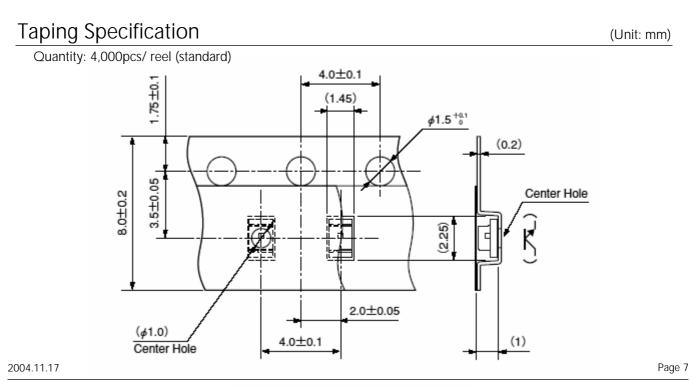
### Package Dimensions

(Unit: mm)

Weight: (2.84)mg



# **Recommended Soldering Pattern**

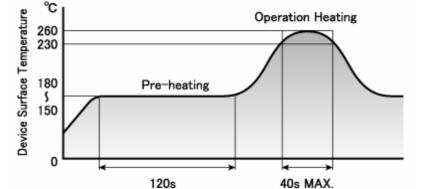


(Unit: mm)





# **Reflow Soldering Conditions**



- 1) The above profile temperature gives the maximum temperature of the device resin surface. Please set the temperature so as to avoid exceeding this range.
- 2) Total times of reflow soldering process shall be no more than 2 times. When the second reflow soldering process is performed, intervals between the first and second reflow should be short as possible (while allowing some time for the component to return to normal temperature after the first reflow) in order to prevent the device from absorbing moisture.
- 3) Temperature fluctuation to the device during the pre-heating process shall be minimized.

#### Manual Soldering Conditions

Iron tip temp.	350	(MAX.) (30 W Max.)
Soldering time and frequency	3 s 1 time	(MAX.) (MAX.)



**PS1102HA** Pb-free HEAT

Surface Mount Phototransistor/2125 Type

# **Reliability Testing Result**

Reliability Testing Result	Applicable Standard	Testing Conditions Duration		Failure	
Room Temp. Operating Life	EIAJ ED- 4701/100(101)	Ta = 25°C, Pc = Maxium Rated Power Dissipation	1,000 h	0/16	
Resistance to EIAJ ED- Soldering Heat 4701/300(301)	EIAJ ED-	<ul> <li>(Pretreatment) Individual standard</li> <li>(Reflow Soldering)</li> <li>Pre-heating 150°C 120s</li> <li>→Operating Heating 240°C 5s</li> </ul>	-	0/16	
	(Pretreatment) Individual standard (Reflow Soldering) HEAT Pre-heating 180°C 120s →Operating Heating 260°C 5s	-	0/16		
Temperature Cycling	EIAJ ED- 4701/100(105)	Minimum Rated Storage Temperature(30min) ~Normal Temperature(15min) ~Maximum Rated Storage Temperature(30min) ~Normal Temperature(15min)	5 cycles	0/16	
Wet High Temp. Storage Life	EIAJ ED- 4701/100(103)	$Ta = 60 \pm 2^{\circ}C$ , RH = 90 ± 5%	1,000 h	0/16	
High Temp. Storage Life	EIAJ ED- 4701/200(201)	Ta = Maximum Rated Storage Temperature	1,000 h	0/16	
Low Temp. Storage Life	EIAJ ED- 4701/200(202)	Ta = Minimum Rated Storage Temperature	1,000 h	0/16	
Vibration, Variable Frequency	EIAJ ED- 4701/400(403)	98.1m/s <sup>2</sup> (10G), 100 ~ 2KHz sweep for 20min., XYZ each direction	2 h	0/16	

# Failure Criteria

ltems	Symbols	Conditions	Failure criteria
Photo Current	lc	EE Value of each product Radiant Intensity of Photo Current V <sub>CE</sub> Value of each product Collector-emitter Voltage of Photo Current	Testing Max. Value ≧Initial Value x 1.3 Testing Min. Value ≦ Initial Value x 0.7
Dark Current	I <sub>CEO</sub>	VCEO Value of each product Collector-emitter Voltage of Dark Current	Testing Max. Value ≧ Spec. Max. Value x 1.2
Cosmetic Appearance			No notable, decoloration, deformation and cracking



# Special Notice to Customers Using the Products and Technical Information Shown in This Data Sheet

- 1) The technical information shown in the data sheets are limited to the typical characteristics and circuit examples of the referenced products. It does not constitute the warranting of industrial property nor the granting of any license.
- 2) For the purpose of product improvement, the specifications, characteristics and technical data described in the data sheets are subject to change without prior notice. Therefore it is recommended that the most updated specifications be used in your design.
- 3) When using the products described in the data sheets, please adhere to the maximum ratings for operating voltage, heat dissipation characteristics, and other precautions for use. We are not responsible for any damage which may occur if these specifications are exceeded.
- 4) The products described in the data sheets are made to be used in standard electronic applications such as office automation appliances, communication devices, audio visual, home appliances, and measuring instruments.
- 5) If the products in the data sheets are to be used for purposes other than the above which requires high level reliability and safety where failure and or malfunction of the product may cause death or other serious effects on the human body such as airplane, space activity, transportation, medical, nuclear), please contact our sales personnel.
- 6) In order to export the products or technologies described in this data sheet which are under the "Foreign Exchange and Foreign Trade Control Law," it is necessary to first obtain an export permit from the Japanese government.
- 7) No part of this data sheet may be reprinted or reproduced without prior written permission from Stanley Electric Co., Ltd.
- 8) The most updated edition of this data sheet can be obtained from the address below: <u>http://www.stanley-components.com</u>